

ZGUITH5

Revolutionary True 3D AOI Delivering Incomparable Capabilities

Zenith 2 is blazing a trail for AOI systems with novel SMT process management tools by combining advanced vision algorithms with innovative high-resolution optics, allowing a wider inspection coverage including advanced tall component inspection.

9





AI

KSMART

Powerful Side-View Camera

Self-Diagnosis for Optimal **Performance Maintenance**

AI-Powered Auto Programming (KAP)

KSMART Solutions: True 3D Measurement-based Process Control System


8.5 ZEUITHS • • KOHYOUNG Δ

ZENTH2 Revolutionary **True 3D AOI** Delivering Incomparable Capabilities



Incomparable True 3D Inspection Performance


- The Zenith AOI series is the only solution in the industry to base its inspection criteria according to the IPC-610 standards for electronic assembly acceptability requirements. Koh Young's quantitative True 3D measurement-based approach allows a wider inspection coverage including advanced tall component inspection.
- The Zenith 2 delivers clear and concise AOI measurement to accurately identify multiple defects such as: Missing Solder, Offset, Polarity, Upside Down, OCV/OCR, Solder Fillet, Billboarding, Lifted Lead, Lifted Body, Tombstone, Bridging, and more.





Powerful Side-View Camera

• [Optional Solution] Zenith 2's powerful side-view camera solution quickly identifies, measures, and analyzes potential defects on hidden or obscured components.







Self-Diagnosis for Optimal Performance Maintenance

- The leading-edge Zenith 2 AOI incorporates a patented mechatronic technology, which positions it as the ultimate AOI solution. Self-Diagnosis allows operators to take precautionary measures through predictive maintenance in order to reduce process interruptions, enhance equipment uptime, and ensure optimal machine performance.
- The Self-Diagnosis feature comes with distinct modules which offers periodical machine checkups on critical items such as 3D/2D light intensity, PZT feed, height accuracy, and XY offset.

Self-Diagnosis on its way to Predictive Maintenance





AI-powered Auto Programming (KAP)

Industry-leading 3D profilometry technology converges with Koh Young's proprietary AI technology to deliver true automatic programming. The innovative geometry-based Koh Young Auto Programming (KAP) software solution reduces the programming process to minimizes time to production and reduces costs.



One Click Needed To Start KAP



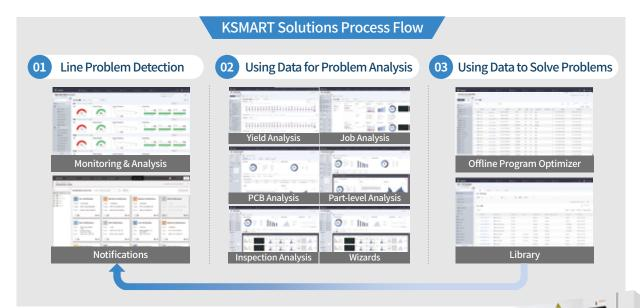
Programming Time Saved by 70%

KSMART KSMART Solutions: True 3D Measurement-based Process Control System

- Koh Young pioneered True 3D measurement technology 20 years ago to create a zero-defect future. This gave rise to KSMART Solutions and its continuous efforts to leverage data and connectivity.
- KSMART Solutions uses Artificial Intelligence to help automate process control while focusing on data management, analysis, and optimization. It collects data from across the factory line for defect detection, realtime optimization, enhanced decisions, and traceability to improve metrics, increase quality, and lower costs by eliminating variance, false calls, and escapes.

"KSMART Solutions is the Gateway to a Smart Factory"

- Converts data into knowledge for effective and quality-driven actions
- Delivers an AI-powered process analysis and optimization tool
- Achieves an autonomous process optimization facility



"Everyone can be a vendor, but partnership is a different approach. Partnership means that you must grow with your customers and listen to their needs. Koh Young doesn't just sell a machine, they create a solution." - Tier 1 EMS Plant Manager



KOHYOUNG ▲

Specification

Requirements	Solutions			
Shadow Problem Solution	3D Shadow Free Moiré Technology &			
Specular Problem Solution	4-Way and 8-Way Projection			
Shadowed Area Between Tall Components	(4W Side-View Camera Not Available)			
Small (01005 in) Component Inspection	Multi-Frequency Moiré Technology			
Wide Measurement Range & Accuracy (Measurement Range Problem)				
Real-time PCB Warp Compensation	Warp Compensation (Pad Referencing + Multi-Frequency Moiré Technology)			
Dark Component & White Body Component Location				
Component Body, Lead Coplanarity Inspection				
Solder Joint Profile Inspection	True 3D Measurement			
3D Polarity Inspection				
Component Crack Inspection				

Inspection Items	Inspection Task		Missing, Offset, Rotation, 3D Polarity, Upside Down, OCV/VCR, Coplanarity, Solder Fillet, Lifted Lead, Billboarding, Tombstone, Bridging, Dimension					
Zenith 2 Inspection Performance	Projection	Camera & Resolution	FOV Size	Full 3D Inspection Speed	Max. Measurement Height	Height Accuracy (KY Calibration Target)	Illumination	
	8 Way	12M 15um	61 x 46 mm	44.5 cm/sec (0.63 FOV/sec)		±3%	IR-RGB LED (Dome Styled Illumination)	
	8 Way	8M 20um 8M 15um	56 x 56 mm 42 x 43 mm	49.9 cm/sec (0.64 FOV/sec) 29.1 cm/sec (0.62 FOV/sec)	25 mm			
	4 Way	8M 20um 8M 15um	56 x 56mm 42 x 43 mm	61.5 cm/sec (0.51 FOV/sec) 36.9 cm/sec (0.49 FOV/sec)				
PCB Handling	Conveyer Width Adjustment		Automatic					
	Conveyer Fix Type		Front / Rear Fixed (Factory Setting)					
Software	Supported Input Format		GERBER Data (274X, 274D), ODB++, Placement File, Mounter JOB File, Allegro, Zuken, Mentor (Optional)					
	Programing Software		ePM-AOI, AOI GUI					
	Statistical Process Control Tool		SPC Plus, Review Station					
	User-Friendly Operator		Library, KYCAL (Auto Camera Calibration, Auto Illumination Calibration, Auto Height Calibration)					
	Operating System		WINDOWS 10 IOT ENTERPRISE LTSC 2019					
Add-On Solutions	- 1D & 2D Handy B - 1D & 2D Inline Ba - Standard Calibra	arcode Reader		- Offline SPC Pro Station - Review Station - Foreign Material Inspection	- KSI (Monito	e-View Camera MART Solutions ring & Analysis, Remote Acces: nming Optimizer, Link Data An		

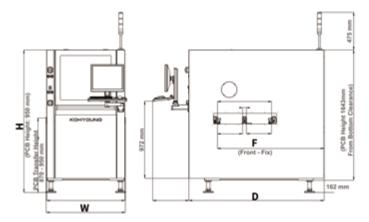
	L		L		XL				
	Single Lane	Dual Lane	Single Lane	Dual Lane	Single Lane	Dual Lane			
Max. PCB Size (X x Y)	510 x 510 mm (20.1 x 20.1in)	Single Mode ^o		Single Mode ^o		Single Mode ^o			
		510 x 580 mm	330 x 510 mm* (13.0 x 20.1in) 510 x 510 mm (20.1 x 20.1in)	330 x 580 mm* (13.0 x 22.8 in)	510 x 510 mm* (20.1 x 20.1 in) 700 x 690 mm (27.6 x 27.2 in)	510 x 580 mm* (20.1 x 22.8 in)			
		(20.1 x 22.8 in)		510 x 580 mm (20.1 x 22.8 in)		700 x 580 mm (27.6 x 22.8 in)			
		Dual Mode		Dual Mode		Dual Mode			
		510 x 320 mm (20.1 x 12.6 in)		330 x 320 mm* (13.0 x 12.6 in)		510 x 320 mm* (20.1 x 12.6 in)			
				510 x 320 mm (20.1 x 12.6 in)		700 x 320 mm (27.6 x 12.6 in)			
Min. PCB Size	50 x 50 mm (2.0 x 2.0 in)								
PCB Thickness	0.4 ~ 5 mm (0).02 ~ 0.20 in)	0.4 ~ 5 mm (0.02 ~ 0.20 in)		0.4 ~ 8 mm* (0.02 ~ 0.31 in) 0.4 ~ 5 mm (0.02 ~ 0.20 in)				
Max. PCB Weight	4 kg (8.8 lbs)			4 kg* (8.8 lbs) 10 kg (22.0 lbs)					
Machine Weight (Approx.)) kg .5 lbs)	750 kg (1653.5 lbs)	800 kg (1763.7 lbs)	[Single Lane] 750 kg* (1653.5 lbs 800 kg (1763.7 lbs)				
Bottom Clearance	Sottom Clearance 50 mm (2.0 in)								
Supplies	± 220 Vac, 1Phase, 50/60Hz, 5Kgf/cm² (0.45Mpa)								
W	1000 mm	n (39.4 in)	1000 mm (39.4 in)		1200 mm (47.2 in)				
D	1530 mm (60.2 in)	1710 mm (67.3 in)	1530 mm (60.2 in)	1710 mm (67.3 in)	[Single Lane] 1530 mm* (60.2 in) 1710 mm (67.3 in)				
н	1805 mm	n (71.1 in)	1805 mm	n (71.1 in)	1805 mm (71.1 in)				
Side-View Camera Option Availability	X		0		0				

* Side-View Camera Option Specifications. ° Please contact us for more information about PCB Sizes. (The above specifications are subject to change without notice.)

Koh Young Technology Inc.

Koh Young Technology Intelligent Inspection

14th Floor, Halla Sigma Valley, 53 Gasandigital 2-ro, Geumcheon-gu, Seoul, 08588, Korea



(The above specifications are subject to change without notice.)

Zenith 2_HQ_S_V03_ENG_202010

CE

-25-